SYSTEM:

SAIL SHAPED 5°

ART. 23005/.2/.3/.4/.5/.6



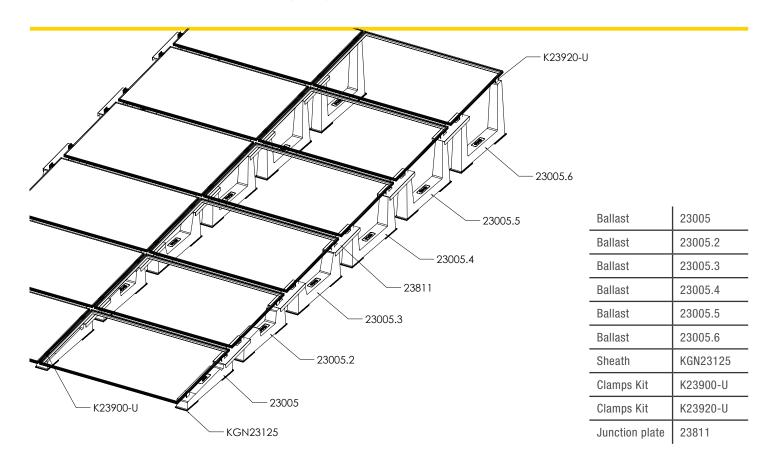
Material	The main material of SUN BALLAST® ballasts is concrete, which allows low wear and tear over time and the ability to withstand even the most intense disturbances and different climatic conditions		
Compatible accessories	U-Block (23015.CRP - 23030.CRP), Rubber protection sheath (KGN23125), Cablowind (CW.CABLOWIND.95 - CW.CABLOWIND.165 - CW.CABLOWIND.185), No-Flex (K23712), Junction plate for Sail System (23811), Universal junction plate (K23804)		
Application	Any type of flat roof with a slope of max. 5°, on the ground, on beaten earth, or on paved surfaces		
Angle of Inclination	5°	Module positioning	Horizontal / Vertical

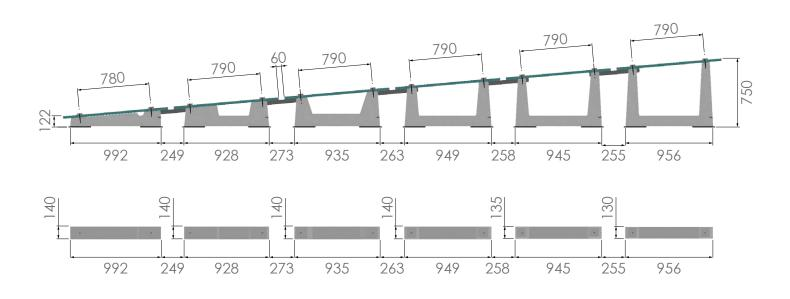
Ballast Art. 23005				
Ballast weight	41 kg	Pallet dimensions	101 cm x 102 cm, h = 42 cm	
Quantity per pallet	14 pieces	Pallet weight	587 kg	
	Ballast	Art. 23005.2		
Ballast weight	55 kg	Pallet dimensions	95 cm x 73 cm, h = 63 cm	
Quantity per pallet	10 pieces	Pallet weight	564 kg	
Ballast Art. 23005.3				
Ballast weight	62 kg	Pallet dimensions	95 cm x 73 cm, h = 84 cm	
Quantity per pallet	10 pieces	Pallet weight	636 kg	
	Ballast	Art. 23005.4		
Ballast weight	61 kg	Pallet dimensions	110 cm x 57cm, h = 75 cm	
Quantity per pallet	8 pieces	Pallet weight	501 kg	
	Ballast	Art. 23005.5		
Ballast weight	62 kg	Pallet dimensions	110 cm x 67 cm, h = 73 cm	
Quantity per pallet	8 pieces	Pallet weight	511 kg	
Ballast Art. 23005.6				
Ballast weight	68 kg	Pallet dimensions	110 cm x 77 cm, h = 71 cm	
Quantity per pallet	8 pieces	Pallet weight	558 kg	











- The torque applied must refer to the mechanical standard conforming to the bolt in use, with M8 stainless steel bolts using a torque of 12 14 Nm.
- Avoid impact wrenches.
- Always refer to the information given in the panel manufacturer's installation sheet.
- Follow the Sun Ballast® installation instructions.
- The dimensions shown are all in millimeters.
- For further information, please visit www.sunballast.en







ART. 23005



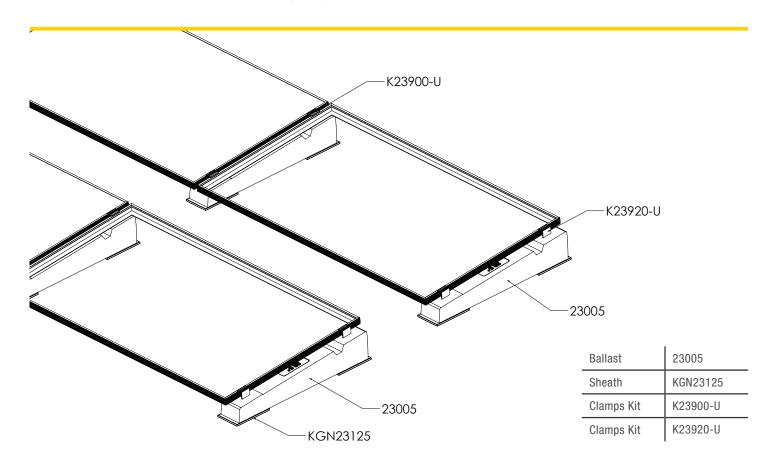
Material	The main material of SUN BALLAST® ballasts is concrete, which allows low wear and tear over time and the ability to withstand even the most intense disturbances and different climatic conditions		
Compatible accessories	Rubber protection sheath (KGN23125), Cablowind (CW.CABLOWIND.95 - CW.CABLOWIND.165 - CW.CABLOWIND.185), No-Flex (K23712), Universal junction plate (K23804)		
Application	Any type of flat roof with a slope of max. 5°, on the ground, on beaten earth, or on paved surfaces		
Angle of Inclination	5°	Module positioning	Horizontal / Vertical

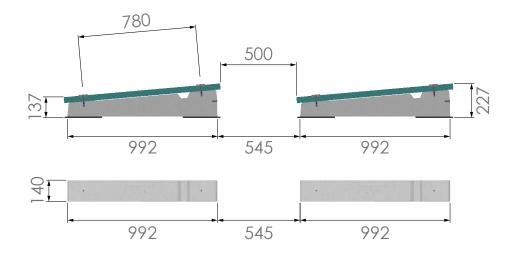
Ballast Art. 23005			
Ballast weight	41 kg	Pallet dimensions	101 cm x 102 cm, h = 42 cm
Quantity per pallet	14 pieces	Pallet weight	587 kg












- The torque applied must refer to the mechanical standard conforming to the bolt in use, with M8 stainless steel bolts using a torque of 12 14 Nm.
- Avoid impact wrenches.
- Always refer to the information given in the panel manufacturer's installation sheet.
 Follow the Sun Ballast® installation instructions.
- The dimensions shown are all in millimeters.
- For further information, please visit www.sunballast.en









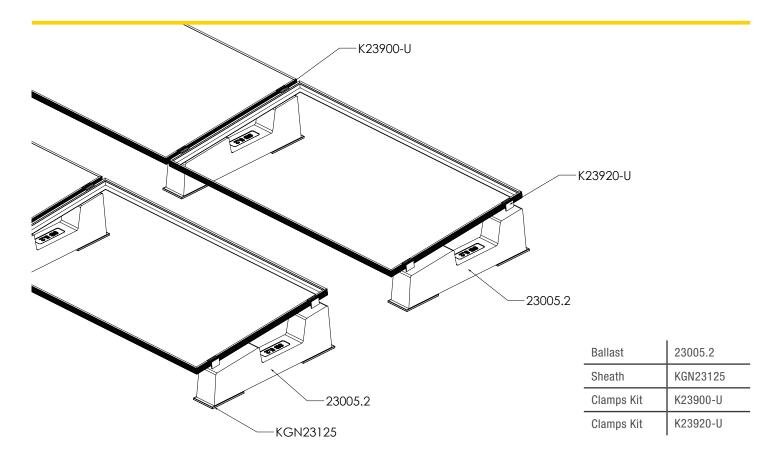
Material	The main material of SUN BALLAST® ballasts is concrete, which allows low wear and tear over time and the ability to withstand even the most intense disturbances and different climatic conditions		
Compatible accessories	U-Block (23015.CRP - 23030.CRP), Rubber protection sheath (KGN23125), Cablowind (CW.CABLOWIND.95 - CW.CABLOWIND.165 - CW.CABLOWIND.185), No-Flex (K23712), Universal junction plate (K23804)		
Application	Any type of flat roof with a slope of max. 5°, on the ground, on beaten earth, or on paved surfaces		
Angle of Inclination	5°	Module positioning	Horizontal / Vertical

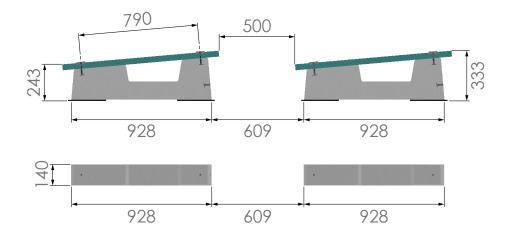
Ballast Art. 23005.2			
Ballast weight 55 kg Pallet dimensions 95 cm x 73 cm, h = 63 cm			
Quantity per pallet	10 pieces	Pallet weight	564 kg











- The torque applied must refer to the mechanical standard conforming to the bolt in use, with M8 stainless steel bolts using a torque of 12 14 Nm.
- Avoid impact wrenches.
- Always refer to the information given in the panel manufacturer's installation sheet.
 Follow the Sun Ballast® installation instructions.
- The dimensions shown are all in millimeters.
- For further information, please visit www.sunballast.en









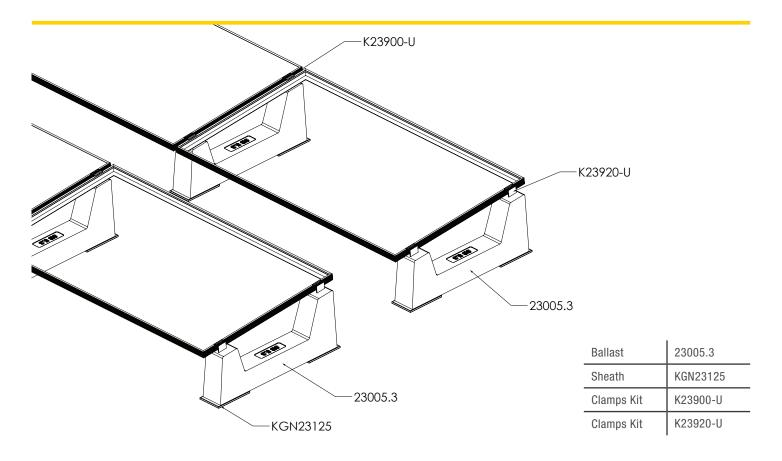
Material	The main material of SUN BALLAST® ballasts is concrete, which allows low wear and tear over time and the ability to withstand even the most intense disturbances and different climatic conditions		
Compatible accessories	U-Block (23015.CRP - 23030.CRP), Rubber protection sheath (KGN23125), Cablowind (CW.CABLOWIND.95 - CW.CABLOWIND.165 - CW.CABLOWIND.185), No-Flex (K23712), Universal junction plate (K23804)		
Application	Any type of flat roof with a slope of max. 5°, on the ground, on beaten earth, or on paved surfaces		
Angle of Inclination	5°	Module positioning	Horizontal / Vertical

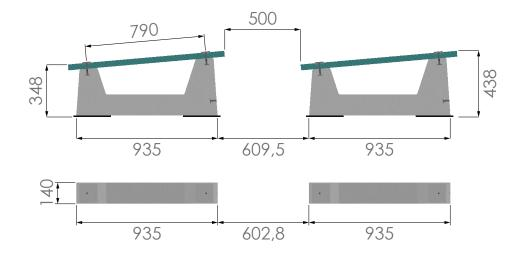
Ballast Art. 23005.3			
Ballast weight	62 kg	Pallet dimensions	95 cm x 73 cm, h = 84 cm
Quantity per pallet	10 pieces	Pallet weight	636 kg











- The torque applied must refer to the mechanical standard conforming to the bolt in use, with M8 stainless steel bolts using a torque of 12 14 Nm.
- Avoid impact wrenches.
- \bullet Always refer to the information given in the panel manufacturer's installation sheet.
- Follow the Sun Ballast® installation instructions.
- The dimensions shown are all in millimeters.
- For further information, please visit www.sunballast.en









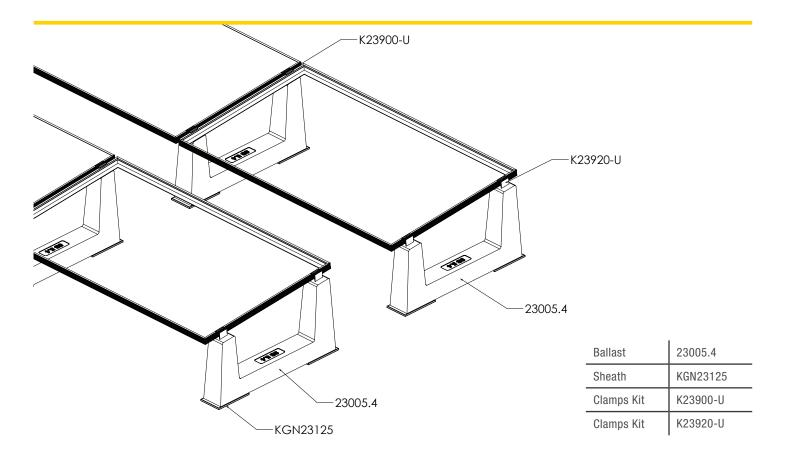
Material	The main material of SUN BALLAST® ballasts is concrete, which allows low wear and tear over time and the ability to withstand even the most intense disturbances and different climatic conditions		
Compatible accessories	U-Block (23015.CRP - 23030.CRP), Rubber protection sheath (KGN23125), Cablowind (CW.CABLOWIND.95 - CW.CABLOWIND.165 - CW.CABLOWIND.185), No-Flex (K23712), Universal junction plate (K23804)		
Application	Any type of flat roof with a slope of max. 5°, on the ground, on beaten earth, or on paved surfaces		
Angle of Inclination	5°	Module positioning	Horizontal / Vertical

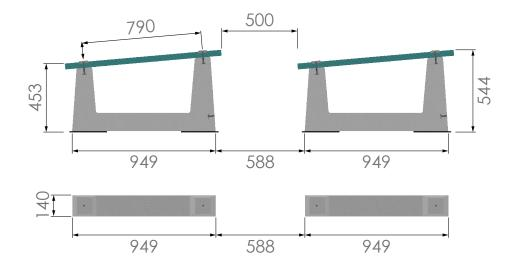
Ballast Art. 23005.4			
Ballast weight	61 kg	Pallet dimensions	110 cm x 57cm, h = 75 cm
Quantity per pallet	8 pieces	Pallet weight	501 kg











- The torque applied must refer to the mechanical standard conforming to the bolt in use, with M8 stainless steel bolts using a torque of 12 14 Nm.
- Avoid impact wrenches.
- Always refer to the information given in the panel manufacturer's installation sheet.
- Follow the Sun Ballast® installation instructions.
- The dimensions shown are all in millimeters.
- For further information, please visit www.sunballast.en







BALLAST 5.5°



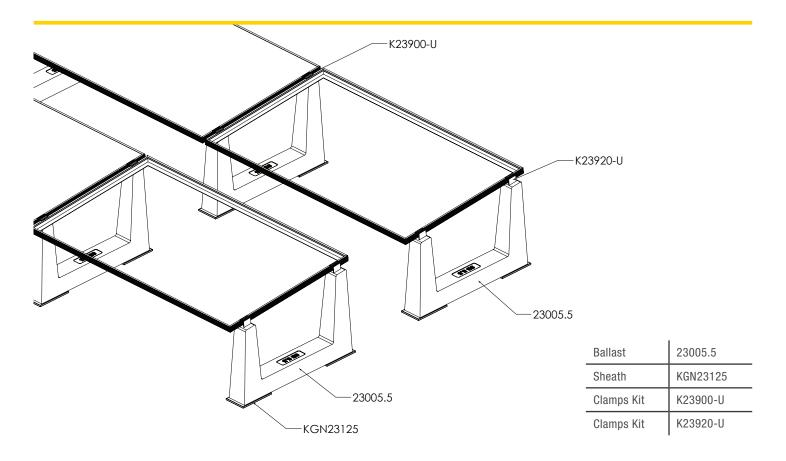
Material	The main material of SUN BALLAST® ballasts is concrete, which allows low wear and tear over time and the ability to withstand even the most intense disturbances and different climatic conditions		
Compatible accessories	U-Block (23015.CRP - 23030.CRP), Rubber protection sheath (KGN23125), Cablowind (CW.CABLOWIND.95 - CW.CABLOWIND.165 - CW.CABLOWIND.185), No-Flex (K23712), Universal junction plate (K23804)		
Application	Any type of flat roof with a slope of max. 5°, on the ground, on beaten earth, or on paved surfaces		
Angle of Inclination	5°	Module positioning	Horizontal / Vertical

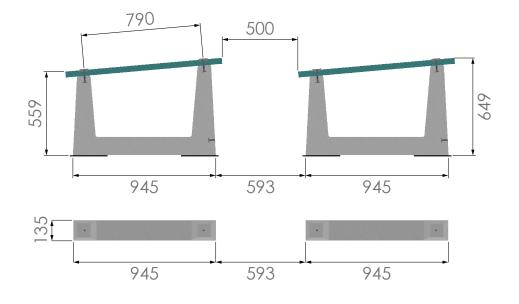
Ballast Art. 23005.5			
Ballast weight 62 kg Pallet dimensions 110 cm x 67 cm, h = 73 cm			
Quantity per pallet	8 pieces	Pallet weight	511 kg











- The torque applied must refer to the mechanical standard conforming to the bolt in use, with M8 stainless steel bolts using a torque of 12 14 Nm.
- Avoid impact wrenches.
- \bullet Always refer to the information given in the panel manufacturer's installation sheet.
- Follow the Sun Ballast® installation instructions.
- The dimensions shown are all in millimeters.
- For further information, please visit www.sunballast.en









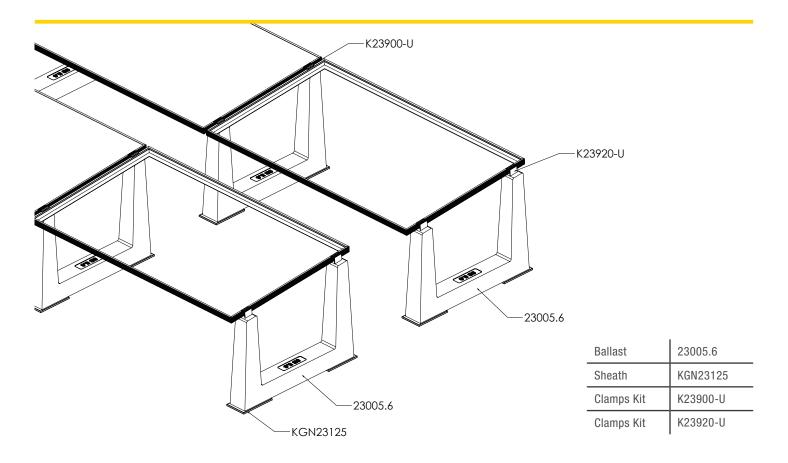
Material	The main material of SUN BALLAST® ballasts is concrete, which allows low wear and tear over time and the ability to withstand even the most intense disturbances and different climatic conditions			
Compatible accessories	U-Block (23015.CRP - 23030.CRP), Rubber protection sheath (KGN23125), Cablowind (CW.CABLOWIND.95 - CW.CABLOWIND.165 - CW.CABLOWIND.185), No-Flex (K23712), Universal junction plate (K23804)			
Application	Any type of flat roof with a slope of max. 5°, on the ground, on beaten earth, or on paved surfaces			
Angle of Inclination	5°	Module positioning	Horizontal / Vertical	

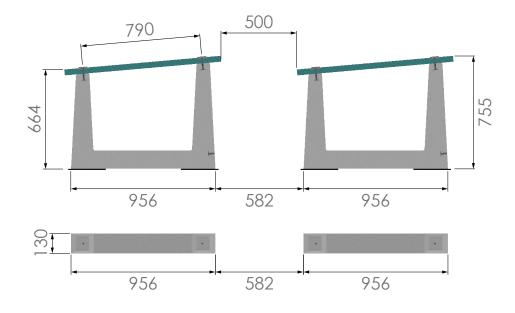
Ballast Art. 23005.6				
Ballast weight	68 kg	Pallet dimensions	110 cm x 77 cm, h = 71 cm	
Quantity per pallet	8 pieces	Pallet weight	558 kg	











- The torque applied must refer to the mechanical standard conforming to the bolt in use, with M8 stainless steel bolts using a torque of 12 14 Nm.
- Avoid impact wrenches.
- \bullet Always refer to the information given in the panel manufacturer's installation sheet.
- Follow the Sun Ballast® installation instructions.
- The dimensions shown are all in millimeters.
- For further information, please visit www.sunballast.en







TECHNICAL REQUIREMENTS

Designation:	Designation: Unreinforced precast concrete ballast. (Inside there is an iron rod to increase mechanical elasticity)	
Article:	Sun Ballast (Patented System)	

Basic Srl, in the person of its legal representative, declares that production complies with UNI EN 206 and UNI 11104 standards, instructions, and procedures of the quality management system by UNI EN ISO 9001:2015 with TUV certification.

Any modification made to the product referred to in this declaration without the manufacturer's authorization (spelling correction) renders this declaration of technical requirements null and void. The technical characteristics of the product are listed below.

TECHNICAL CHARACTERISTICS

- Exposure class: XC4;Strength class: C32/40;
- Minimum cement content: 340 kg/m3;
- Fire resistance class: Class 0 (Italian class) A1 (European class with ref. UNI EN 13501-1:2019);
- Maximum H2O penetration depth under pressure 500 kPa: 15 mm;
- Average H2O penetration depth under pressure 500 kPa: 10 mm;
- Weight tolerance: ±5%;
- Determination of pullout force of M8 threaded insert embedded in CLS element by direct pulling of M8 threaded bar screwed into it.

Results of the tensile test at 15 KN (1530 kg):

- No slipping of the threaded insert;
- Fracture of the threaded bar.





